# **SIEMENS**

Product data sheet 3RV1011-0KA20



CIRCUIT-BREAKER, 0.9...1.25 A N-RELEASE 16 A, SIZE S00 MOTOR PROTECTION, CLASS 10, CAGE CLAMP CONNECTION STANDARD BREAKING CAPACITY

General technical data:		
product brand name		SIRIUS
Product designation		circuit breaker
Size of the circuit-breaker		S00
Number of poles / for main current circuit		3
Product function		
<ul> <li>removable terminal for auxiliary and control circuit</li> </ul>		No
overload protection		Yes
phase disturbance recognition		Yes
short-circuit to earth recognition		No
Product component		
auxiliary switch		No
• undervoltage release mechanism		No
• trip indicator		No
Product extension		
auxiliary switch		Yes
optional / motor drive		No
Impulse voltage resistance / rated value	V	6,000
Protection class IP / on the front		IP20
Protection against electrical shock		finger-safe

Installation altitude / at a height over sea level / maximum	m	2,000
Resistance against shock		25g / 11 ms
Ambient temperature		
during transport	°C	-50 +80
during storage	°C	-50 +80
during operating	°C	-20 +60
Active power loss / total / typical	W	5
Main circuit:		
Operating voltage / rated value	V	690
Service power / at AC-3 / at 400 V / rated value	kW	0.37
Operating current / at AC-3 / at 400 V / rated value	Α	1.25
Mechanical operating cycles as operating time / of the main contacts / typical		100,000
Frequency of operation / with AC-3 / maximum	1/h	15
Auxiliary circuit:		
Number of changeover contacts / for auxiliary contacts		0
Protection function:		
Trip class		CLASS 10
Adjustable response current / of the current-dependent overload release	Α	0.9 1.25
Installation/mounting/dimensions:		
Mounting type		screw and snap-on mounting onto 35 mm standard mounting rail according to DIN EN 50022
mounting position		any
Depth	mm	81
Height	mm	90
Width	mm	45
Connections:		
Arrangement of electrical connectors / for main current circuit		front side
Design of the electrical connection		
for main current circuit		Cage Clamp terminals
<ul> <li>for auxiliary and control current circuit</li> </ul>		Cage Clamp terminals
Type of the connectable conductor cross-section		
• for main contacts		
• solid		2x (0.25 2.5 mm²)
		2x (0.25 2.5 mm²)
• solid		2x (0.25 2.5 mm²) 2x (0.25 2.5 mm²)

## Certificates/approvals:

#### **General Product Approval**





#### **Test Certificates**

Special Test Certificate

#### **Shipping Approval**













**Shipping Approval** 





other

Confirmation

Declaration of Conformity

other

 $\frac{\text{Environmental}}{\text{Confirmations}}$ 

### **Further information:**

Information- and Downloadcenter (Catalogs, Brochures,...)

http://www.siemens.com/industrial-controls/catalogs

Industry Mall (Online ordering system)

http://www.siemens.com/industrial-controls/mall

Cax online generator:

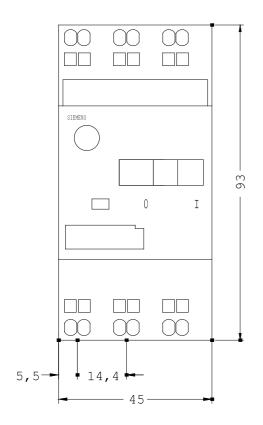
http://www.siemens.com/cax

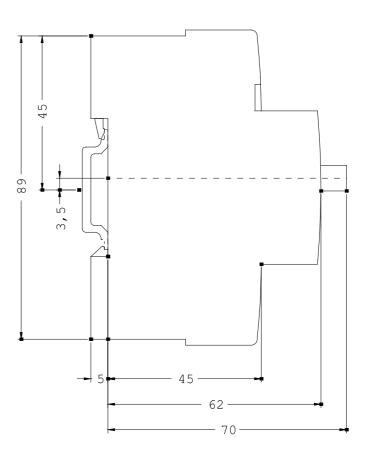
Service&Support (Manuals, Certificates, Characteristics, FAQs,...)

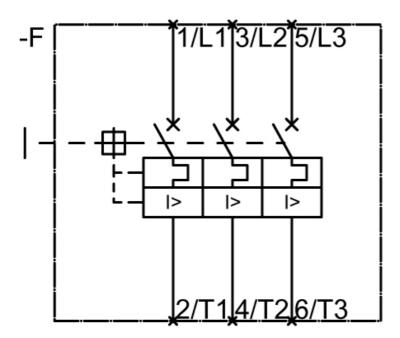
http://support.automation.siemens.com/WW/view/en/3RV1011-0KA20/all

 $Image\ database\ (product\ images,\ 2D\ dimension\ drawings,\ 3D\ models,\ device\ circuit\ diagrams,\ ...)$ 

http://www.automation.siemens.com/bilddb/cax\_en.aspx?mlfb=3RV1011-0KA20







last change: Aug 4, 2014